



Product: RSMV 3-RKMV 3-06 ☑

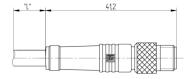
Sensor/Actuator Double-Ended Cordset: Male straight A-coded translucent 3-pin M8 Standard connector to female straight A-coded translucent 3-pin M8 Standard connector, 50 V AC / 60 V DC, 4 A; PVC orange cable, 3-wires, 0.34 mm²

Product Description

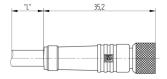
Sensor/Actuator Double-Ended Cordset: Male straight A-coded translucent 3-pin M8 Standard connector to female straight A-coded translucent 3-pin M8 Standard connector, 50 V AC / 60 V DC, 4 A; PVC orange cable, 3-wires, 0.34 mm²

Technical Drawing

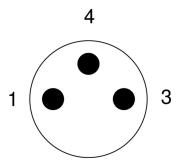




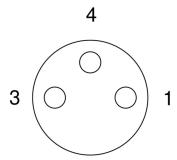




Male



Female



Technical Specifications

Face View Side 1



Face View Side 2



Product Description

Product Family:	Sensor / Actuator Connectors
Brand:	Lumberg Automation
Connector Type:	Cordset, double ended
Shielding:	Unshielded
Rated Voltage:	60 V
Rated Voltage (UL):	30 V AC/DC
Rated Impulse Voltage:	1.5 kV
Operating Voltage:	50 V AC / 60 V DC
Rated Current*:	4 A
Rated Current (UL)*:	4 A

Technical Data Side 1

Product Sub Family:	M8 Standard
Type of Contact / Gender:	Male
Connector Design:	Straight
Attachment Type:	Coupling Screw
Number of Pins:	3
Coding:	A
Contact Resistance:	≤ 10 mOhm
Insulation Resistance:	> 10^9 Ohm
Mating Cycles:	≤ 100
Ambient Temperature (Operation)*:	- 40 °C - + 90 °C
Operating Temperature (UL):	max. + 70 °C
Protection Degree / IP Rating**:	IP65, IP67
Design Standard:	IEC 61076-2-104
Pollution Degree:	3 acc. to DIN EN 60664-1 (VDE 0110-1)
Overvoltage Category:	III acc. to DIN EN 60664-1 (VDE 0110-1)
Contact Base Material:	CuSn
Contact Plating:	Cu/Au
Contact Bearer Material:	TPU
Contact Bearer Color:	Orange
Flammability Class (Contact Bearer):	UL 94 HB
Molded Body Material:	TPU
Molded Body Color:	Translucent
Flammability Class (Molded Body):	UL 94 HB
Attachment Material:	CuZn
Attachment Plating:	Nickel-plated
Fastening Torque (Attachment):	M 8x1: 30 Ncm, hand-tight
Note:	Do not connect or disconnect under load.

Cable Data

Cable Number:006Conductor Size:0.34 mm²Number of Wires:3Minimal Bending Radius (Fixed Inst):> 5 x DMinimal Bending Radius (Flexible Inst):> 10 x DCycles (Bending):> 1 MConductor material:CuCable Jacket Material:PVCCable Jacket Color:orangeCable Diameter D:ø 5.0 ± 0.2 mmWire Insulation Material:PVCInsulated Wire Diameter:ø 1.50 mmAmbient Temperature (Fixed Installation):-40 °C - + 90 °C (UL: + 80 °C)		
Number of Wires: 3 Minimal Bending Radius (Fixed Inst): > 5 x D Minimal Bending Radius (Flexible Inst): > 10 x D Cycles (Bending): > 1 M Conductor material: Cu Cable Jacket Material: PVC Cable Jacket Color: orange Cable Diameter D: ø 5.0 ± 0.2 mm Wire Insulation Material: PVC Insulated Wire Diameter: ø 1.50 mm	Cable Number:	006
Minimal Bending Radius (Fixed Inst): > 5 x D Minimal Bending Radius (Flexible Inst): > 10 x D Cycles (Bending): > 1 M Conductor material: Cu Cable Jacket Material: PVC Cable Jacket Color: orange Cable Diameter D: ø 5.0 ± 0.2 mm Wire Insulation Material: PVC Insulated Wire Diameter: ø 1.50 mm	Conductor Size:	0.34 mm ²
Minimal Bending Radius (Flexible Inst): > 10 x D Cycles (Bending): > 1 M Conductor material: Cu Cable Jacket Material: PVC Cable Jacket Color: orange Cable Diameter D: ø 5.0 ± 0.2 mm Wire Insulation Material: PVC Insulated Wire Diameter: ø 1.50 mm	Number of Wires:	3
Cycles (Bending): > 1 M Conductor material: Cu Cable Jacket Material: PVC Cable Jacket Color: orange Cable Diameter D: ø 5.0 ± 0.2 mm Wire Insulation Material: PVC Insulated Wire Diameter: ø 1.50 mm	Minimal Bending Radius (Fixed Inst):	>5 x D
Conductor material: Cu Cable Jacket Material: PVC Cable Jacket Color: orange Cable Diameter D: ø 5.0 ± 0.2 mm Wire Insulation Material: PVC Insulated Wire Diameter: ø 1.50 mm	Minimal Bending Radius (Flexible Inst):	> 10 x D
Cable Jacket Material: Cable Jacket Color: orange Cable Diameter D: ø 5.0 ± 0.2 mm Wire Insulation Material: PVC Insulated Wire Diameter: ø 1.50 mm	Cycles (Bending):	>1 M
Cable Jacket Color: orange Cable Diameter D: ø 5.0 ± 0.2 mm Wire Insulation Material: PVC Insulated Wire Diameter: ø 1.50 mm	Conductor material:	Cu
Cable Diameter D: ø 5.0 ± 0.2 mm Wire Insulation Material: PVC Insulated Wire Diameter: ø 1.50 mm	Cable Jacket Material:	PVC
Wire Insulation Material: PVC Insulated Wire Diameter: ø 1.50 mm	Cable Jacket Color:	orange
Insulated Wire Diameter: ø 1.50 mm	Cable Diameter D:	ø 5.0 ± 0.2 mm
	Wire Insulation Material:	PVC
Ambient Temperature (Fixed Installation): - 40 °C - + 90 °C (UL: + 80 °C)	Insulated Wire Diameter:	ø 1.50 mm
	Ambient Temperature (Fixed Installation):	- 40 °C - + 90 °C (UL: + 80 °C)

Ambient Temperature (Flex Installation):	+ 5 °C - + 90 °C (UL: + 80 °C) + 5 °C - + 60 °C	
Ambient Temperature (Drag Chain Inst):		
UL Cable Type:	AWM: 2464	
Flammability Class (Cable Jacket):	DIN EN 60332-1-2, VDE 0482-332-1-2, IEC 60332-1-2, UL VW-1	
Cable Characteristics:	Free of lacquer wetting disturbing substances; Exclusion of silicone	

Technical Data Side 2

Product Sub Family, Side 2:	M8 Standard
Type of Contact / Gender, Side 2:	Female
Connector Design, Side 2:	Straight
<u> </u>	· ·
Attachment Type, Side 2:	Coupling Nut
Number of Pins, Side 2:	3
Coding, Side 2:	A
Contact Resistance, Side 2:	≤ 10 mOhm
Insulation Resistance, Side 2:	> 10^9 Ohm
Mating Cycles, Side 2:	≤ 100
Ambient Temperature (Operation), Side 2*:	- 40 °C - + 90 °C
Operating Temperature (UL), Side 2:	max. + 70 °C
Protection Degree / IP Rating, Side 2**:	IP65, IP67
Design Standard, Side 2:	IEC 61076-2-104
Pollution Degree, Side 2:	3 acc. to DIN EN 60664-1 (VDE 0110-1)
Overvoltage Category, Side 2:	III acc. to DIN EN 60664-1 (VDE 0110-1)
Contact Base Material, Side 2:	CuSn
Contact Plating, Side 2:	Cu/Au
Contact Bearer Material, Side 2:	TPU
Contact Bearer Color, Side 2:	Orange
Flammability Class (Contact Bearer), Side 2:	UL 94 HB
Molded Body Material, Side 2:	TPU
Molded Body Color, Side 2:	Translucent
Flammability Class (Molded Body), Side 2:	UL 94 HB
Attachment Material, Side 2:	CuZn
Attachment Plating, Side 2:	Nickel-plated
O-Ring Material, Side 2:	FKM, green
Fastening Torque (Attachment), Side 2:	M 8x1: 30 Ncm, hand-tight

Approvals

UL-File:	E315587
UL:	UL 2238; cURus

Safety & Environmental Compliance

RoHS Compliant:	yes

Resistances

Oil Resistance:	Good chemical and oil resistance

Notes

Protection Degree / IP Rating Note:	** only if mounted and locked in combination with Hirschmann / Lumberg Automation connector.
Note Derating:	Notice derating

Variants

Item #	Item Description	Cable Length
26070	RSMV 3-RKMV 3-06/0,6 M	0.6 m
26072	RSMV 3-RKMV 3-06/1,5 M	1.5 m
26075	RSMV 3-RKMV 3-06/2 M	2 m
39640	RSMV 3-RKMV 3-06/5 M	5 m

© 2020 Belden, Inc

All Rights Reserved.

Although Belden makes every reasonable effort to ensure their accuracy at the time of this publication, information and specifications described here in are subject to error or omission and to change without notice, and the listing of such information and specifications does not ensure product availability.

Belden provides the information and specifications herein on an "ASIS" basis, with no representations or warranties, whether express, statutory or implied. In no event will Belden be liable for any damages (including consequential, indirect, incidental, special, punitive, or exemplary damages) whatsoever, even if Belden has been advised of the possibility of such damages, whether in an action under contract, negligence or any other theory, arising out of or in connection with the use, or inability to use, the information or specifications described herein.

All sales of Belden products are subject to Belden's standard terms and conditions of sale.

Belden believes this product to be in compliance with all applicable environmental programs as listed in the data sheet. The information provided is correct to the best of Belden's knowledge, information and belief at the date of its publication. This information is designed only as a general guide for the safe handling, storage, and any other operation of the product itself or the one that it becomes a part of. The Product Disclosure is not to be considered a warranty or quality specification. Regulatory information is for guidance purposes only. Product users are responsible for determining the applicability of legislation and regulations based on their individual usage of the product.